



1 Look and number the pictures.

1. fly 2. speak French 3. make toys 4. iron 5. drive 6. play the drums 7. read music 8. fix cars 9. prepare sushi



Listen and repeat the words and phrases.



2 Listen and follow along. 💋

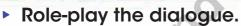


That's all right.

Don't worry

about it.





3 Act out the situations.





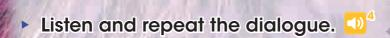












dance

5 Ask and answer questions with can.



Student A: Can Kiko fix cars? Student B: Yes, he can. Student B: Can Nimy and Hia sing? Student A: No, they can't.

- Write the questions and answer them.
 - 1. Kiko / fix cars?

 Can Kiko fix cars?

 Yes, he can.
 - 2. Merv / speak French 4. Fiz
- 3. Hoop and Yot / make toys
 - 4. Fizzy / play the drums

dance well.	cook.
jump on one	play soccer.
foot ten times.	name six animals
draw a dog.	in English.
name six colors	swim.
in English.	count from 1 to
tell jokes.	20 in English.
	01,00,00
Q'	CO NO SI
Student A: Can you dance well?	Student B: Yes, I can.
Ask and answer about your friends	0, 0
Student A: Can Linda swim?	can't do.
Student B: Yes, she can. Can Mike	1.0
and Sam make toys? Student A: No, they can't.	2.
	3
4/11, "01, "11,	4
Answer the questions.	
A (42)	5
1. Can you read music?	5 6
1. Can you read music?	
1. Can you read music?2. Can you fix cars?	6.
20	
20	6. COOL Grammar
2. Can you fix cars?	6. COOL Grammar
2. Can you fix cars?	6. Can Can Can Can you play the piano?

1 Find a friend who can...

3 Listen and follow along. \square









Who can cook in your class?

What can you do?

Act out the story.

4 Ask your friends the questions.

- 1. Who can tell jokes in your class?
- 2. Who can dance in your family?
- 3. What sports can you play?
- 4. What can your best friend do?

COOL Grammar

Can

- Who can sing?I can. / Monica can.
- What can you do?
 I can sing and I can dance.

5 Make a Can / Can't Die with a friend.



You need

construction paper

Instructions

- Draw the template for your die.
- 2. Write the following words on each side: Can? / can / can't / What? / Who? / Can?
- 3. Cut and assemble your die.
- 4. Play with your friend.



Listen and number the rides in the order you near them.
bumper cars Ferris wheel merry-go-round roller coaster
2 Listen again and circle T (True) or F (False).
 Jaime's mom invited them to the fair. The boys can ride the roller coaster. Jaime wants to ride the merry-go-round. Johnny likes bumper cars the best. Mom can learn how to make salad. Jane and her friend are going to the fair. Jane wants to buy a present for her cousin. The boys are going to watch the puppet show. Unscramble the questions and answer them. ride / ? / can't / a roller coaster/ Jamie / Why
2. Jaime / want /Why / ride / doesn't / to / the / merry-go-round /?
3. Johnny / ? / show / want / What / to /does / see

4 Look at the picture and complete the story.


tickets bumper cars sunny hungry excited hot dogs lemonades puppeteer tall 12 o'clock merry-go-round roller coaster Ferris wheel



It is a	day and Jenny and her brother, Jeff, are
at the fun fair. They are very	. Jeff already has
theT	hey cost \$10 each.There are many rides,
, and	a colorful tent. Both Jenny and Jeff are thirsty
so they decide to buy two _	at a stand.
	d see a standing in
front of of the tent with his pu	uppet. A sign says there will be a puppet show
at	
Jenny and Jeff decide to go	on the rides before the show starts. Jenny
wants to ride the	but Jeff thinks he's too old.
Jeff is really excited to go on	the, but Jenny isn't
enou	ugh. She c <mark>an't ride the roller coaster. Finally, they</mark>
get to the next ride. They are	very happy because they can both ride the
It's almost time for the show t	to <mark>start.They're</mark> , but there
is no ti <mark>me to eat.The</mark> y can bu	uy after the show.

Read the story aloud to a friend.

1 Look at the pictures below. Talk about the robots using can or can't.



2 Design and draw a pet robot.

Characteristics	





Student A: This is my robot.

His name is STM. He can catch a ball, but he can't dance!

Ask and answer questions about the robots.

Student A: Can your robot fly?

Student B: No, he can't.

Student A: What can he do?

Student B: He can swim and he can

run very fast.

3 Listen and complete the rhyme. 💜

make swim volleyball

likes robot

ball

play

nice

The Robot Fair

Come to the robot fair today!

See them dance and see them play.

Watch them fly-it's such a sight!

Stay all day until it's night.

Can your robok ride a bike? Can he skate on ice?

No, he can't, but he can _____. He thinks swimming is very

make balloon rabbits? Can he drive a car? Can your robot

soccer. He can kick a _____ very No, he can't, but he can

far.

jokes? Can he play Can your robot

No, he can't, but he can sing. He_ singing most of all!

Come to the robot fair today!

See them dance and see them play.

Watch them fly—it's such a sight!



- Read "The Robot Fair" aloud to a friend.
- Underline six verbs in the rhyme. Can you do those actions?



1 Play Let's Collect Stars!



Unscramble the question and answer it: volleyball / Can / play / you / ?

Take a star!

Unscramble the letters to make a verb: e/c/a/d/n

Unscramble the letters to make a verb: nori

What canyour best friend do? Write three sentences.

Make the sentence negative: My dog can jump.

Return a star!

Change into a question: They can play tennis.

Unscramble the question and answer it: Who / cook / 2 / can

What can you do? Write three sentences.

You fell over a friend, apologize.

Unscramble the question and answer it: ?/ Who / toys / make / can

Write two verbs beginning with s.

Return a star!

Make the sentence negative: You can draw an elephant.

What can your teacher do? Write three sentences.

Return a star

Change into a question: He can iron.

Take a star!

Answer the question: Can you draw a car? Unscramble the question and answer It: Spanish / ? / you / speak / Can

Change into a question: *Mario can dance.* Make the sentence negative: We can prepare food.

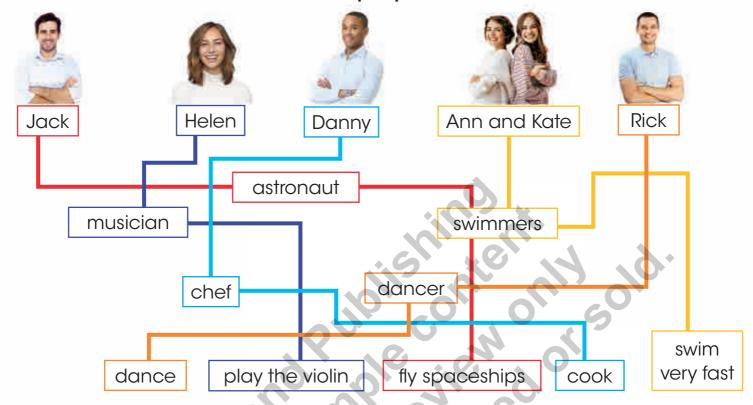
Unscramble the letters to make a verb: wsmi

Answer the question:
What's your address?

Answer the question: Can you say the days of the week backward?



2 Follow the maze and talk about the people.



Match the questions with the answers.

- 1. What does Jack do?
- 2. Can Helen fly spaceships?
- 3. What can Danny do
- 4. Who can swim very fast?
- 5. Can Rick dance?
- 6. Who can play the violin?

Helen can.

No, she can't.

Yes, he can.

Ann and Kate can.

He's an astronaut.

Fun Fair!

He can cook.

3 Read the sentences and color the corresponding circles.

I can ask and answer questions using can.
I can apologize and accept apologies.

Be a cool speller. Write the new words in Unit 1 on cards. Tape the cards on your bedroom wall. Look at them every day for a week!

COCL
Tip!