
1 WELCOME!



- 1 a Work in pairs. Look at photos a-c. Find...
 - 1 hello to family. 2 good-bye. 3 hello to a new person.
 - b What do you say in your language?
- 2 Complete A and B in the KEY VOCABULARY PANEL.
- 3 a 4))1.3 Listen and complete the conversations.
 - A _____, I'm Laura.

 B _____! I'm Mark. Nice to meet you.
 - A _____, Nico.
 - B _____, Elena. See you!
 - A _____! Welcome home. How are you?
 - B I'm fine, thanks. And you?
 - A I'm fine.
 - **b** Listen again and check. Match the conversations to photos a-c.
- 4 Complete C in the KEY VOCABULARY PANEL.
- 5 a Work in pairs. Practice the conversations in 3a.
 - **b** Exchange roles and repeat.
- 6 Work in pairs. Look at the pictures. Continue the conversations with your partner.





7 Stand up. Introduce yourself to the class.

Hello, I'm Magda.

Hi Magda, I'm Yannis. Nice to meet you!

KEY VOCABULARY

Hello & good-bye

A Complete the chart with the phrases in the box.

Bye Hi How are you?

Nice to meet you See you

Hello Good-bye

- • 1.1 Listen and check. Listen again and repeat.
- **B** Match the phrases in the box to pictures a-c.

Good afternoon Good evening Good morning



• 🜓 1.2 Listen and repeat.

NOTICE

We use *Good evening* when we see people.
We use *Good night* when we say good-bye to people at night.

C Read conversation 3 in 3a again. Complete the sentences.

How are you?

I'm ______, thanks.

And _____?



VOCABULARY: Countries & nationalities

Work in pairs. Match the countries in the chart to photos a-f.

Country	Nationality
Brazil	
Japan	
Russia	
Spain	
the UK	
the USA	

NOTICE

the UK = the United Kingdom the USA = the United States of America

2 a Complete the chart in 1 with the nationalities in the box.

American Brazilian British Japanese Russian Spanish

b 1.4 Listen and check. Listen again and repeat.

WORD BANK

See page 109 for more countries and nationalities.

Are your country and nationality in 1? If not, add them. Ask your teacher or use a dictionary.



READING & LISTENING

- a Read the conversation. Find a question about...
 - 1 your name. 2 your country.
 - A Hi, I'm **Katie**. What's your name?
 - B I'm Michi.
 - A Where are you from, Michi?
 - B I'm from Japan. And you?
 - A I'm from the USA. I'm American.
 - 1.6 Listen and repeat the conversation.
- 2 a Work in pairs. Practice the conversation in 1. Use your name and nationality.
 - **b** Exchange roles and repeat.

3 a 4))1.7 Listen and <u>underline</u> the words you hear.



- b Listen again and check.
- 4 Work in pairs. Practice the conversation in 3a.

GRAMMAR

- 1 Work in pairs. <u>Underline</u> these forms of the verb to be in the conversations in <u>READING & LISTENING</u> 1a and 3a.
 - 1 I'm, I am, I'm not, am I?
 - 2 you're, you aren't, are you?
- 2 Complete 1–7 in the GRAMMAR PANEL with the correct forms of the verb to be.
- **3** a Work in pairs. Rewrite the sentences. Use contracted forms of the verb to be.
 - 1 I am American. I'm American.
 - 2 You are from Italy.
 - 3 I am Colombian.
 - 4 You are in my class.
 - 5 I am Roberto.
 - **b** Change the sentences in 3a to the negative form. Use contracted forms of the verb to be.

I'm not American.

- **4** a Make questions for your partner. Use the correct form of the verb *to be*.
 - 1 I / in your class? Am I in your class?
 - 2 you / my teacher?
 - 3 you / from Egypt?
 - 4 I / your partner?
 - 5 you / Stefan?
 - **b** Work in pairs. Ask and answer the questions. Use short *yes/no* answers.





PRESENT SIMPLE TO BE: I, YOU

+	Full form	Contracted form		
	I am Canadian.	l' ⁽¹⁾ Canadian.		
	You are Canadian.	You' ⁽²⁾ Canadian.		
-	Full form	Contracted form		
	I am not Brazilian.	I'm ⁽³⁾ Brazilian.		

YOU (4)

. Brazilian.

In questions, the verb comes before the subject.

?	(5)	in your class?	
	(6)you	Spanish?	

Yes/No answers

Yes, I am./No, I'm (7).....

You are not Brazilian.

Yes, you are./No, you aren't.

We use contracted forms in short no answers:

No, I'm not./No, you aren't.

We do not use contracted forms in short yes answers:

Yes, I am./Yes, you are.

See page 98 for grammar reference and more practice.

SPEAKING

- 1 a Work in pairs. Act out a conversation between the people in photos 1 and 2.
 - Say hello.
 - Ask and answer about names and nationalities.

Student A



1 Name: Elliott
Nationality: American



2 Name: Nina Nationality: Russian



3 Name: Jing Nationality: Chinese




4 Name: Emre Nationality: Turkish

b Repeat with photos 3 and 4.

VOCABULARY: Numbers

a Match the number words to photos a-k.

eight	 one	 three	
five	 seven	 two	
four	 six	 zero	
:	4		



- b 💨))1.8 Listen and check. Listen again and repeat.
- 2 a Count from one to ten around the classroom. Start again from one every time there is a mistake!
 - **b** Count backward from ten to one in the same way.

READING & LISTENING

NOTICE PHONE NUMBERS

In phone numbers we say oh or zero:

04 = oh four OR zero four

We say double when two numbers are the same:

77 = double seven

- 1.9 Listen and write the numbers.
 - A What's your phone number?
 - B 1486 7991. What's your phone number?
 - A It's 1940
 - B What's the country code?
 - A It's, for Mexico.
 - b Listen again and repeat.
- Work in pairs. Practice the conversation with your phone number.

WORD BANK (1)) 1.10 & 1.11

See page 109 for numbers 11-100.

- a 💨))1.12 Read and listen to the conversations. Match them to photos a-c on page 9.
 - A How old is she?
 - B She's twenty-two. And how old is she?
 - A She's twenty-four.
 - A How old is it?
 - B It's thirteen years old. Is it a Honda?
 - A No, it isn't. It's a Nissan.
 - B OK. What's the phone number?
 - A It's 3945 6210.
 - A How old is he?
 - B He's sixty-seven.
 - A And how old is she? Twenty?
 - B No, she isn't twenty. She's about thirty.
 - Work in pairs. Practice the conversations.

NOTICE AGE

We use to be + the number for age:

She's nineteen (years old).

We use about when we don't say the exact number:

She's about twenty.


Work in pairs. Ask your partner the question below.

How old are you?

I'm thirty-two.

GRAMMAR

- 1 Work in pairs. Look at the sentences from **READING** & LISTENING 3a. Which of the verb forms in **bold** are...
 - a) full forms? b) contracted forms?
 - 1 He's sixty-seven.
 - 2 Is it a Honda? No, it isn't.
 - 3 No, she **isn't** twenty.
- 2 Complete 1–4 in the GRAMMAR PANEL with the correct forms of the verb to be.
- 3 Match the questions to the answers.
 - 1 How old is she?
- 2 Is he Italian?
- 3 How old is it?
- 4 Is she a student?
- 5 What's your phone number?
- a It's ten years old.
- b Yes, she is.
- c No, he isn't.
- d It's 3981 3560.
- e She's twenty-four.



4 Make positive (+) and negative (-) sentences and questions (?) with to be. Use contracted forms if possible.

1 ? he / a student

4 ? how old / he

2 - she / from Argentina

5 + he / Russian

3 + it / three years old

5 a Ask and answer the questions with your partner. Use short answers.

Are you...

1 a student?

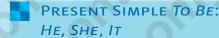
3 eighteen?

2 Canadian?

4 from Brazil?

b Write four true sentences about your partner.

She's a student.



		HE, SHE, IT			
7		Full form	Contracted form		
	+	He/She/It is twenty.	He'/She'/It' ⁽¹⁾ twenty.		
		He/She/It is not thirty.	He/She/It ⁽²⁾ thirty.		
	?	(3) he/she/it twe	enty?		
Yes/No answers Yes, he is./No, he ⁽⁴⁾ See page 98 for grammar reference and more practice.					

PRONUNCIATION: Word stress

1.13 Listen and repeat.





2 a w))1.14 Listen and underline the stress.

eighteen fifteen fifty forty ninety seventeen seventy sixty

b Listen again and repeat.

SPEAKING

a Work in pairs. Look at photos 1–6 on page 115. How old is he/she/it?

> I think she's about twenty years old.

No, I think she's twenty-five.

b Compare answers around the classroom.

TUNE IN

- Look at the alphabet. Is it the same in your language?
- 1.15 Listen and repeat the letters of the alphabet.

FOCUS ON LANGUAGE

3 a Work in pairs. Complete the pronunciation chart with the letters in the box.

EYIUL

/e/	/i/	/2/	/ay/	/0/	/yu/	/a/
А	В	F	1	0	Q	R
Н	С	(3)	(4)	6.0	(5)	
(1)	D	M			W	
K	(2)	N		9		
	G	S				
	Р	X				
	Т					
	V		9			
	Z					
	A H	A B H C (1) D (2) G P T V	A B F H C (3) (1) D M K (2) N G S P X T V	A B F I H C (3) (4) (1) M K (2) N G S P X T V	A B F I O H C (3) (4) (4) (1)	A B F I O Q H C (3) (4) (5) W (1) D M W K (2) N G S P X T V

- **b** 1.16 Listen and check. Repeat the letters.
- a Read the conversation. **Underline** the question about spelling.
 - A Excuse me. How do you spell Russia?
 - B R-U-S-S-I-A.
 - **b** 1.17 Listen and repeat the conversation.



Work in pairs. Practice the conversation in 4a. Use a different country.

(Intonation)

1.18 Listen to how the speaker says Excuse me. Practice saying the words with the correct intonation.

Work in pairs. Put the conversation in order, 1–5.

В	A-I-D-A-N.	
Α	Excuse me. What's your name?	***************************************
Α	Thanks.	***************************************
В	Aidan.	***************************************
Α	How do you spell that?	***************************************

b 1.19 Listen and check.

OVER TO YOU

- Work in pairs. Practice the conversation in 6a. Use your name.
- 8 Stand up. Ask and answer What's your name? and How do you spell that? with the other students in the class.

TUNE IN

1 a Work in pairs. Answer the questions.

Do you keep contact info... 1 on your phone? 2 on your computer? 3 in your address book?

b Compare your answers with the class. Where do most people keep contact information?

2 Read about Antonia. Complete the form.



My first name's Antonia and my last name's Rivera. My home phone number is 9304 6817 and my cell number is 7034 2280. My e-mail address is

CONTACT INFORMATION

(1)	name: Antonia
Last name: (2))
(3)	phone number: 9304 6817
(4)	number: 7034 2280
E-mail (5)	: antonia rivora@mailno

PREPARE FOR TASK

a 1)1.20 Listen and complete the conversation.



- A OK, what's your name, please?
- name is Matthew and my is Huang.
- A How do you spell that?
- B H-U-A-N-G.
- A Thank you. What's your phone number?
- B My (3).... number is 73 (4)
- A And what's your (5)..... address?
- @mailus.com.

b Listen again and check. Work in pairs. Practice the conversation.

NOTICE E-MAIL ADDRESSES

In e-mail addresses we say at for @ and dot for . matthew@mailus.com = matthew at mailus dot com antonia.rivera@mailnet.com = antonia dot rivera at mailnet dot com

- 4 Are the contact information for Antonia (A) or Matthew (M)?
 - 1 Last name: Huang 2 E-mail: antonia.rivera@mailnet.com 3 Home phone number: 7340 8951 4 Home phone number: 9304 6817

TASK

- 5 a Work in pairs. Ask about your partner's contact information. Use the conversation in 3a as a model.
 - **b** Exchange roles and repeat.

REPORT BACK

- 6 a Stand up. Give your contact information to the class. Use Antonia's words in 2 as a model.
 - **b** How many students have the same first or last name?