# My life

**LANGUAGE** 

the verb *be* (*l*, *you*) **greetings classroom** language

## Hello

1 Plan Read and listen. Match conversations 1–3 with pictures a–c.



**1 Wendy** Good morning. Are you Emma, the new teacher?

Emma Yes, I am.

**Wendy** I'm Wendy. Nice to meet you.

You're in Class 3.

**Emma** Thanks, Wendy. See you later.



**2 Emma** Hello, I'm Emma. What's vour name?

**Kiko** Hi, my name's Kiko.

**Emma** Nice to meet you, Kiko.

**Kiko** Are you a student here? **Emma** No, I'm not. I'm your

teacher!



**3 Kiko** Emma, this is my friend,

Misha

Emma Hello. Mmm, you aren't in

Class 3, Misha.

Misha No, I'm in Class 4 and I'm

late! Goodbye! **Emma** Bye, Misha!

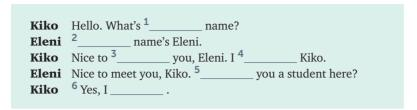
2 Put the words from the conversations in the correct columns. Can you add any other words?

Bye Good morning
Hello
Goodbye
Hi See you later

- **3** A 1.2 Listen and repeat the highlighted phrases from the conversations in exercise 1. How do you say them in your language?
  - **B** Practise the conversations from exercise 1 in groups of four.
- 4 A Complete the sentences with the words in the box. Then check your answers in the conversations.

Positive: Negative: Questions and short answers: I'm Wendy. You aren't in Class 3. Are you a teacher? You're in Room 4. I'm not a student. Yes, I am. No, I'm not.

5 A 1.5 Complete the conversation. Listen and check.



- **B** In pairs, practise the conversation using your names.
- 6 Introduce yourself and your partner to another pair.
  - A Hello, I'm Caro. This is Pablo.
  - B Nice to meet you. My name's Malika and this is Petra.
- 7 D 1.6 Read the phrases and write Teacher or Student. Listen and check.



Go to Vocabulary practice: classroom language, page 106

8 Pronunciation: the alphabet Listen and repeat the sounds, words and letters.

/eɪ/	/iː/	/e/	/aɪ/	/əʊ/	/uː/	/aː/
late	meet	yes	my	no	you	class
Aa Hh Jj Kk	Bb Cc Dd Ee Gg Pp Tt Vv	Ff Ll Mm Nn Ss Xx Zz	li Yy	Oo	Qq Uu Ww	Rr

9 1.9 Listen to the conversations. Write the names of the students.

Student names:	
1	
ABC	C School of English
2	-
3	

Go to Communication practice: Student A page 134, Student B page 142

10 Introduce yourself to five students. Ask the questions and write the answers.

What's your name? How do

How do you spell that?

## **LANGUAGE**

## **1A** Where's she from?

1 A In pairs, match the flags with the countries.



B I think it's Mexico.











**1** Argentina 2 Brazil

3 China 4 Mexico

5 Spain 6 Turkey 7 the UK the USA

B 1.10 Listen, check and repeat.

2 A 1.11 Listen to the conversation. Repeat it in pairs.

A Where are you from?

**B** I'm from Salta.

A Where's Salta?

**B** It's in Argentina.

B In pairs, practise the conversation using the cities and countries.

Toledo / Spain Izmir / Turkey Harbin / China York / the UK

Look at the picture. Match the countries from exercise 1 with the nationalities.

- 1 British the UK
- 4 American
- 7 Turkish

- 2 Spanish
- 5 Argentinian
- 8 Brazilian

3 Mexican

6 Chinese

Go to Vocabulary practice: countries and nationalities, page 107

1.13 Do the guiz in pairs. Listen and check.





## COUNTRIES QUIZ



- What nationality is **Lewis Hamilton?** 
  - a He's British.
  - **b** He's American.



- 5 Which sentence is correct?
  - a Sydney is the capital of Australia.
  - **b** Sydney isn't the capital of Australia.

- 2 Where is Mount Fuji?
  - a It's in China.
  - **b** It's in Japan.



- 6 Is ceviche Mexican or Peruvian?
  - a It's Mexican.
  - **b** It's Peruvian.



- 3 Is this elephant from India or Africa?
  - a It's from India.
  - b It's from Africa.



- Where is the Bosphorus?
  - **a** It's in Turkey.
  - **b** It's in Russia.



- 4 Is Elsa Pataky Russian?
  - a Yes, she is.
  - **b** No, she isn't.



- 8 What nationality is Paulo Coelho?
  - a He's Italian.
  - **b** He's Brazilian.



**5** A Match the pronouns *he, she* and *it* with the people and things.

1 he
2 she
b ceviche
3 it
c Lewis Hamilton

**B** Tick  $(\checkmark)$  the form of the verb be that we use with he, she and it. Then read the Grammar box.

**1** am  $\square$  **2** is  $\square$  **3** are  $\square$ 

**Grammar** the verb *be* (*he*, *she*, *it*)

Positive: Questions and short answers:

He's Japanese. Barcelona isn't the capital of Spain. Is it from India?
She's from Mexico. She isn't Australian. Yes, it is. No, it isn't.



#### Go to Grammar practice: the verb be (he, she, it), page 96

6 A 1.15 **Pronunciation:** word stress Listen and repeat the words. Pay attention to the underlined stressed syllables.

Ja<u>pan</u> Japa<u>nese Mex</u>ico <u>Mex</u>ican <u>I</u>taly I<u>ta</u>lian <u>Tur</u>key <u>Tur</u>kish

B 1.16 Underline the stress in the countries and nationalities. Then listen, check and repeat.

1 I'm Brazilian. 2 She's from Germany. 3 It's Chinese. 4 Is he from Argentina?

7 In pairs, ask and answer the question Where's ... from? about the people and things.

A Where's Zara from?

B Is it Italian?

A No, it isn't. It's Spanish.













8 A 1.17 Listen and repeat the numbers.



**B** 1.18 What are the international dialling codes for the countries? Listen and write the answers.

1 China + \_\_\_\_\_\_
2 Colombia + \_\_\_\_\_
3 India + \_\_\_\_\_
4 Mexico + \_\_\_\_\_
5 Spain + \_\_\_\_\_
6 Turkey + \_\_\_\_\_



Go to Communication practice: Student A page 134, Student B page 142

**9** A In pairs, write six more quiz questions about countries and nationalities.

**B** Work with another pair. Ask and answer your quiz questions.

A What is the capital of Wales? a) It's Glasgow. b) It's Cardiff.

**B** It isn't Glasgow – that's in Scotland. I think it's Cardiff.

**A** That's right! Your turn.



Curve

## **1B** Welcome to *Learning Curve*!

Match the jobs in the box with pictures a-f.

doctor engineer office worker police officer taxi driver waiter













#### Go to Vocabulary practice: jobs, page 108

A 1.20 Look at the picture. Listen and complete the conversation.

- **A** What's my job?
- **B** Are you an <sup>1</sup>
- A No, I'm not. Try again!
- **B** Are you a <sup>2</sup>
- A Yes, I am.
- B In pairs, play 'What's my job?'.



- 1 New York
- a Simon, Kate, Marina
- 2 London
- b Ethan, Penny, Mohammed, Marc



#### Skill listening for information about people

#### We often listen to information about people.

- Don't worry if you don't understand everything the speakers say.
- Read the questions and think about the information you need to listen for: name, job, nationality, etc.
- Listen for the verb be: I'm ... / He's ... / She's ... etc.

1.21 Read the Skill box. Watch or listen again and choose the correct information about the people.









Marina Ivanova Nationality: Russian Job: 4 receptionist /






Marc Kim Nationality: American Job: 6 doctor / IT specialist



Kate McRea Nationality: 7 American / Argentinian Job: TV presenter

5 D1.22 Watch or listen to the rest of the show. Who isn't in London now? Where is he/she?







Hi, I'm Kate from Learning Curve. What's your name?

6 (D) 1.22 Watch or listen again. Complete the information with countries and jobs.

1 Viktor: from: \_\_\_\_\_ job: \_\_\_\_ and

**2** Sarah: from: \_\_\_\_\_ job: \_\_\_

**3** Pedro: from: \_\_\_\_\_ job: \_

**7** A In pairs, ask and answer the questions about the three people.

Where is ... from? What's his/her job?

B In pairs, ask and answer the questions about you.

What's your job? Where are you from?

8 1.23 Listen and read what Kate says. How does she say the contractions in **bold**? What do they mean?

## Listening builder contractions

In English, we often use contractions, especially when we speak. I'm from the United States. = I am from the United States. She **isn't** a student. = She **is not** a student. What's your job? = What is your job?

9 D 1.24 Read the Listening builder. Listen and write the contractions. **3** He Spanish. a doctor. **5** an engineer. \_\_\_\_ your name? 4 \_\_\_\_\_\_ from Japan. 6 The \_\_\_\_\_\_ here.

10 1.25 In pairs, look at the pictures of Jia and Luis. Guess the information about the people. Listen to the conversations and check.

> job? nationality? Where now?

11 Write the names of three friends or members of your family. In pairs, ask and answer questions about them.

A Where's Saanvi from?

A What's her job?

**A** Where is she now?

**B** She's from Nagpur.

**B** She's an IT worker.

**B** She's in Mumbai.





## 1 LANGUAGE

## **1C** We are the champions

**1** A Write the numbers in the box in the correct order.

sixteen thirteen fourteen seventeen twelve twenty eleven fifteen nineteen eighteen eleven,

**B** Look at the pictures and read the numbers. Tick (✓) the numbers that are correct.













1 twenty-three

2 fifty-four  $\square$ 

3 eighty-six □

4 sixty-eight

one hundred

6 thirty

#### Go to Vocabulary practice: numbers 0-100, page 111

**2** A In pairs, ask and answer the question *How old is ...?* for the people in the picture.

**A** How old is Kyle?

B I think he's 40.

B 1.27 Listen and write the ages.

(yle \_\_\_\_\_ Martin \_\_\_\_ Lorna \_



- **A** Look at the picture. What do you know about the rock band Queen? Do you know any songs or the names of the band members?
  - **B** Read the introduction to the interview. What is the name of the band?



#### So Jim, are you all teachers?

**Jim** No, we aren't. I'm an engineer and Ed and Mick are doctors.

#### And where are you from?

**Dave** I'm from London, Jim and Ed are from Oxford and Mick's from Bristol. We're old friends from university.

#### How's the tour?

Jim It's good, but it's hard. It's a big tour – fourteen cities – and we aren't so young now!

#### Really? How old are you?

**Dave** Mick and I are forty-seven. And you and Ed are fifty ...

Jim I'm not fifty! Ed's fifty ... I'm forty-nine.

Dave Oh yes. Sorry, Jim!

#### And what's your favourite Queen song?

Dave That's easy! It's We Are the Champions!

4 D1.28 Read and listen to the interview. Complete the information about the band.

	Dave	Jim	Ed	Mick
job				
city				
age				

5	A Read the sentences from the in	terview. Match the people in <b>bold</b> with th	e pronouns we, you and they.
	1 Mick and I are forty-seven	2 Jim and Ed are from Oxford. 3	And <b>you and Ed</b> are fifty
	B Tick (✓) the form of the verb be	we use when we talk about more than o	ne person.

### Grammar the verb be (we, you, they)

Positive: Questions and short answers: We're old friends. We aren't young. Questions and short answers: Are you all teachers?

They're on a UK tour. They aren't the rock band Queen. Yes, we are. No, we aren't.



#### Go to Grammar practice: the verb be (we, you, they), page 96

- 6 A 1.30 **Pronunciation:** numbers Listen and repeat the numbers. Pay attention to how the stress changes.
  - 1 a thir<u>teen</u> b thirty 2 a fourteen b forty 3 a fifteen b fifty
  - B ≥ 1.31 Listen and tick (✓) the numbers you hear. Listen again and repeat.
  - **1 a** He isn't 16. □ **b** He isn't 60. □ **3 a** We aren't 17. □ **b** We aren't 70. □

#### Go to Communication practice: Student A page 134, Student B page 142

7 Match adjectives 1–4 from the text with their opposites in the box.

bad small old difficult

1 young \_\_\_\_\_ 2 good \_\_\_\_ 3 big \_\_\_\_ 4 easy \_\_\_\_\_



#### Go to Vocabulary practice: adjectives (1), page 109


8 Describe the pictures in pairs. Use positive and negative forms.

Picture a: They're big. They aren't small.









**9** A In small groups, imagine you are in a band and complete the table.

The name of the band	Your names	Your ages	Nationalities

**B** Work with another group. Interview each other about your bands.

What's the name of your band? What are your names? How old are you? Where are you from?

## **1D** What's your email address?

Match the places in the box with pictures a-c.

hotel car rental office gym







- **2** A Look at the form. Match it with one of the pictures in exercise 1.
  - B 1.33 Listen to the conversation. Which piece of information in the form is incorrect?

#### **Customer Information** Title MR MRS MS Martin Surname First name(s) Louis French Date of birth 17/06/1980 **Nationality** Address 35 Rue Pasteur, Paris 75099 Postcode email address louis.martin@mymail.com 33 1 80 26 58 Phone number

#### Skill completing a form

When you complete a form, read all the instructions and sections carefully.

- Use the correct title. Mr = a man, Mrs = a married woman, Ms = a woman (married or unmarried).
- Your surname is your family name.
- Write your date of birth in numbers: the day/the month/the year: 13/09/1995.
- For email addresses: @ = 'at' and .com = 'dot com'.
- **3** Read the Skill box. Match sections 1-9 with information a-i.
  - 1 postcode 2 date of birth
  - 3 address
  - 4 surname **5** first name
  - 6 email address

  - **7** title
  - 8 phone number

c Ms

a Smith

**b** M42 3GN

- d s.smith@cjbrooks.com
- e 07700 900 357
- f 23/11/1988
- g British h Sarah
- 9 nationality i 36 Charles Street, Manchester

4	In	In pairs, ask and answer questions about you, using the information in exercise 3.							
	-			B It's Taylor.					
	A	How do you spell that?	B It's	T-A-Y-L-O-R.					
5 Look at answers a−i in exercise 3. Tick (✓) the information with capita							S.		
	1	first name	3	0111011 010101 000		5	street names		
	2	surname	4	nationality		6	cities		
- <b>‡</b> a∺		Text builder capital let	ters						
	<ul> <li>In English, we use capital letters (A, B, C, D, etc.) for the following:</li> <li>the first word in a sentence: What's your name?</li> <li>the personal pronoun I: Hello, I'm Robert.</li> <li>the names of people and places: Emma is from Oxford.</li> <li>countries, nationalities and languages: We're from China. We're Chinese.</li> <li>postcodes: SN2 5EF</li> </ul>								
6	Α	Read the Text builder. Find o	one <b>in</b> e	correct capital	letter in each sentence	e.			
	<ol> <li>My friend Lena is American. She's From Florida.</li> <li>Hello, I'm Antonio. I'm a new Student.</li> <li>Our Address is 173 London Avenue, Manchester, M73 6XL.</li> <li>This is Mesut. He's from Turkey and he's Twenty-one.</li> </ol>								
	B	B Rewrite the sentences with capital letters.							
1 what's his job? is he a doctor?									
	2 3 4	my address is 3 white street, they aren't from germany. th i'm your new english teache	ey're f	rom poland.					
7	A	PREPARE Look at the form.	Checl	that you unde	erstand all the informa	ation	n you need to write	١.	



B PRACTISE Complete your form. Remember to use capital letters correctly.

C PERSONAL BEST Swap your form with a partner. Is it clear and easy to read? Are the capital letters correct?