
My life

LANGUAGE

the verb *be* (*I*, *you*) ■ greetings ■ classroom language

Hello

1 Plant Read and listen. Match conversations 1–3 with pictures a–c.



1 Wendy Good morning. Are you Emma, the new teacher?

Emma Yes, I am.

Wendy I'm Wendy. Nice to meet you.

You're in Class 3.

Emma Thanks, Wendy. See you later.



2 Emma Hello, I'm Emma. What's your name?

Kiko Hi, my name's Kiko.

Emma Nice to meet you, Kiko. **Kiko** Are you a student here?

Emma No, I'm not. I'm your

teacher!



3 Kiko Emma, this is my friend,

Misha

Emma Hello. Hmm, you're not in

Class 3, Misha.

Misha No, I'm in Class 4, and I'm

late! Goodbye!

Emma Bye, Misha!

2 Put the words from the conversations in the correct columns. Can you add any other words?

Bye Good morning
Hi See you later

Hello

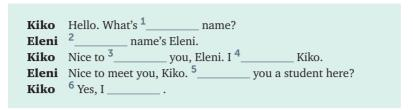
Goodbye

- **3** A 1.2 Listen and repeat the highlighted phrases from the conversations in exercise 1. How do you say them in your language?
 - **B** Practice the conversations from exercise 1 in groups of four.
- 4 A Complete the sentences with the words in the box. Then check your answers in the conversations.

Grammar the verb be (I, you)

Affirmative: Negative: Questions and short answers:
I'm Wendy. You're not in Class 3. Are you a teacher?
You're in Class 4. I'm not a student. Yes, I am. No, I'm not.

5 A 1.5 Complete the conversation. Listen and check.



- **B** In pairs, practice the conversation using your names.
- 6 Introduce yourself and your partner to another pair.
 - A Hello, I'm Caro. This is Pablo.
 - B Nice to meet you. My name's Malika, and this is Petra.
- 7 (D1.6) Read the phrases and write *Teacher* or *Student*. Listen and check.



Go to Vocabulary practice: classroom language, page 106

8 (2) 1.8 **Pronunciation:** the alphabet Listen and repeat the sounds, words, and letters.

/ey/	/iy/	/e/	/ay/	/ow/	/uw/	/a/
late	meet	yes	my	no	you	pasta
Aa Hh Jj Kk	Bb Cc Dd Ee Gg Pp Tt Vv Zz		li Yy	Oo	Qq Uu Ww	Rr

9 (2) 1.9 Listen to the conversations. Write the names of the students.



Go to Communication practice: Student A page 134, Student B page 142

10 Introduce yourself to five students. Ask the questions and write the answers

What's your name? How do you spell that?



LANGUAGE

1A Where's she from?

1 A In pairs, match the flags with the countries

A What's flag "a"? B I think it's Mexico.















- 1 Argentina
- 3 China

5 Spain

7 the UK

2 Brazil

- Mexico
- 6 Turkey
- 8 the U.S

- B 1.10 Listen, check, and repeat.
- 2 A 1.11 Listen to the conversation. Repeat it in pairs.
 - A Where are you from?
- A Where's Salta?

B I'm from Salta.

- **B** It's in Argentina.
- B In pairs, practice the conversation using the cities and countries.

Toledo / Spain Izmir / Turkey Harbin / China York / the UK



3 Look at the picture. Match the countries from exercise 1 with the nationalities.

- 1 British
- the UK
- 4 American
- 7 Turkish

- 2 Spanish 3 Mexican
- 5 Argentinian
- 8 Brazilian
- **6** Chinese

Go to Vocabulary practice: countries and nationalities, page 107

1.13 Do the guiz in pairs. Listen and check.

HE COUNTRIES QUIZ



- 1 What nationality is Meghan Markle?
 - a She's British.
 - **b** She's American.





- a Sydney is the capital of Australia.
- **b** Sydney's not the capital of Australia.

- 2 Where is Mount Fuji?
 - a It's in China.
 - **b** It's in Japan.



- 6 Is ceviche Mexican or Peruvian?
 - a It's Mexican.
 - **b** It's Peruvian.



- Is this elephant from India or Africa?
 - a It's from India.
 - b It's from Africa.



- 7 Where is the Bosphorus?
 - a It's in Turkey.
 - **b** It's in Russia.



- 4 Is Selena Gómez Russian?
 - a Yes, she is.
 - **b** No, she's not.



- 8 What nationality is Paulo Coelho?
 - a He's Italian.
 - **b** He's Brazilian.



5 A Match the pronouns *he, she,* and *it* with the people and things.

1 he2 shea Selena Gómezb ceviche

3 it **c** Paulo Coelho

B Check (\checkmark) the form of the verb be that we use with he, she, and it. Then read the Grammar box.

1 am ☐ **2** is ☐ **3** are ☐

Grammar the verb be (he, she, it)

Affirmative: Regative: Questions and short answers:

He's Japanese. Barcelona isn't the capital of Spain. Is it from India?

She's from Mexico. She's not Australian. / She isn't Australian. Yes, it is. No, it's not. / No, it isn't.



Go to Grammar practice: the verb be (he, she, it), page 96

6 A 1.15 **Pronunciation:** word stress Listen and repeat the words. Pay attention to the underlined stressed syllables.

Ja<u>pan</u> Japa<u>nese Mex</u>ico <u>Mex</u>ican <u>Italy</u> I<u>ta</u>lian <u>Tur</u>key <u>Tur</u>kish

- B 1.16 <u>Underline</u> the stress in the countries and nationalities. Then listen, check, and repeat.
- 1 I'm Brazilian. 2 She's from Germany. 3 It's Chinese. 4 Is he from Argentina?
- In pairs, ask and answer the question Where's ... from? about the people and things.
 - A Where's Zara from?

 B Is
- B Is it Italian?
 - A No, it's not. It's Spanish.













8 A 1.17 Listen and repeat the numbers.



B 1.18 What are the country calling codes? Listen and write the answers.

- 1 China + _____
- 2 Colombia + _____ 3 India + _____
- 4 Mexico +
- **5** Spain + _____
- 6 Turkey + _____



- **9** A In pairs, write six more quiz questions about countries and nationalities.
 - **B** Work with another pair. Ask and answer your quiz questions.
 - A What is the capital of Peru? a) It's Lima. b) It's Bogotá.
 - B It's not Bogotá that's in Colombia. I think it's Lima.
 - **A** That's right! Your turn.





1B Welcome to *Learning Curve*!

Match the jobs in the box with pictures a-f.

doctor engineer offic worker police offic taxi driver waiter















Go to Vocabulary practice: jobs, page 108

A 1.20 Look at the picture. Listen and complete the conversation.

- A What's my job?
- **B** Are you an ¹
- A No, I'm not. Try again!
- **B** Are you a ²_
- A Yes, I am.
- B In pairs, play "What's my job?"



- 1 New York
- a Simon, Kate, Marina
- 2 London
- b Ethan, Penny, Mohammed, Marc

listening for information about people

We often listen to information about people.

- Don't worry if you don't understand everything the speakers say.
- Read the questions and think about the information you need to listen for: name, job, nationality, etc.
- Listen for the verb be: I'm ... / He's ... / She's ... etc.

1.21 Read the Skill box. Watch or listen again, and choose the correct information about the people.












Marina Ivanova Nationality: Russian Job: ⁴ receptionist / teacher







5 D1.22 Watch or listen to the rest of the show. Who's not in London now? Where is he/she?







Hi, I'm Kate from Learning

Curve. What's your name?

1.22 Watch or listen again. Complete the information with countries and jobs.

1 Viktor: from: job: and

2 Sarah: from: _____ job: __ **3** Pedro: from: _____

7 A In pairs, ask and answer the questions about the three people.

Where is ... from? What's his/her job?

job: _____

B In pairs, ask and answer the questions about you.

Where are you from?

What's your job?

8 1.23 Listen and read what Kate says. How does she say the contractions in **bold**? What do they mean?

Listening builder contractions

In English, we often use contractions, especially when we speak.

I'm from the United States. = I am from the United States. She's not a student. = She is not a student.

What's your job? = What is your job?

9 (D) 1.24 Read the Listening builder. Listen and write the contractions.

3 He ______ a doctor. 5 _____ an engineer. ___ Spanish. ______ your name? 4 ______ from Japan. 6 The ______ here.

10 (1.25) In pairs, look at the pictures of Jia and Luis. Guess the information about the people. Listen to the conversations and check.

> job? nationality? Where now?

11 Write the names of three friends or members of your family. In pairs, ask and answer questions about them.

A Where's Saanvi from? B She's from Nagpur.

A What's her job?

B She's an IT worker.

A Where is she now?

B She's in Mumbai.





LANGUAGE

1C We are the champions

A Write the numbers in the box in the correct order.

sixteen thirteen fourteen seventeen twelve twenty eleven nineteen eighteen eleven,

B Look at the pictures and read the numbers. Check (\checkmark) the numbers that are correct.













1 twenty-three 2 fifty- our 1

3 eighty-six

4 sixty-eight

one hundred

6 thirty

Go to Vocabulary practice: numbers 0-100, page 111

2 A In pairs, ask and answer the question *How old is ...?* for the people in the picture.

A How old is Kyle?

B I think he's 40.

B 1.27 Listen and write the ages.

Martin



- 3 A Look at the picture. What do you know about the rock band Queen? Do you know any songs or the names of the band members?
 - B Read the introduction to the interview. What is the name of the band?



So Jim, are you all teachers?

Jim No, we're not. I'm an engineer, and Ed and Mick are doctors.

And where are you from?

Dave I'm from New York, Jim and Ed are from Boston, and Mick's from Atlantic City. We're old friends from college.

How's the tour going?

It's good, but it's hard. It's a big tour - fourteen cities - and we're not so young now!

Really? How old are you?

Dave Mick and I are forty-seven. And you and Ed are fifty ...

Jim I'm not fifty! Ed's fifty ... I'm forty-nine.

Dave Oh yeah. Sorry, Jim!

And what's your favorite Queen song?

Dave That's easy! It's We Are the Champions!

4 D1.28 Read and listen to the interview. Complete the information about the band.

	Dave	Jim	Ed	Mick
job				
city				
age				

5	A Read the sentences from the interview. Match the people in bold with the pronouns we, you, and they				
	1 Mick and I are forty-seven 2 Jim and Ed are from Boston 3 And you and Ed are fift				
	Check (\checkmark) the form of the verb <i>be</i> we use when we talk about more than one person.				
	Then read the Grammar box.				

a am / am not ☐ b is / is not ☐ c are / are not ☐

Grammar the verb be (we, you, they)

Affirmative: Negative: Questions and short answers: We're old friends. We're not young. Are you all teachers?

They're on a tour of the U.S. They're not the rock band Queen. Yes, we are. No, we're not.



Go to Grammar practice: the verb be (we, you, they), page 96

6 A 1.30 **Pronunciation:** numbers Listen and repeat the numbers. Pay attention to how the stress changes.

1 a thirteen b thirty	2 a four <u>teen</u> b forty	3 a fi teen	b <u>fif</u> t		
B ▶ 1.31 Listen and check (✓) the numbers you hear. Listen again and repeat.					

Go to Communication practice: Student A page 134, Student B page 142

7 Match adjectives 1–4 from the interview with their opposites in the box.

1 young _____ 3 big ____



Go to Vocabulary practice: adjectives (1), page 109

f 8 Describe the pictures in pairs. Use affir $\,$ tive and negative forms.

Picture a: They're big. They're not small.

bad small old difficu







4 easy



9 A In small groups, imagine you are in a band and complete the chart.

The name of the band	Your names	Your ages	Nationalities

B Work with another group. Interview each other about your bands.

What's the name of your band? What are your names? How old are you? Where are you from?

1 skills

1D What's your e-mail address?

1 Match the places in the box with pictures a-c.

hotel car rental offi







- 2 A Look at the form. Match it with one of the pictures in exercise 1.
 - **B** (1.33) Listen to the conversation. Which piece of information in the form is **incorrect**?

Customer Information Title MR. MS. MRS. Last name Martín First name(s) Luisa Mexican Date of birth 06/17/1980 **Nationality** Street address Calle de la Paz, 65, Puebla, Mexico 72160 Zip code e-mail address luisa.martin@mymail.com Phone number 52-222-266-5647

Skill filling out a orm

When you fill out a form, read all the instructions and sections carefully.

- Use the correct title. Mr. = a man, Ms. = a woman (married or unmarried), Mrs. = a married woman.
- Your last name is your family name.
- Write your date of birth in numbers: the month/the day/the year: 09/13/1995.
- For e-mail addresses: @ = "at" and .com = "dot com."
- **3** Read the Skill box. Match sections 1–9 with information a–i.
 - 1 zip code
- 2 date of birth
- 3 street address
- 4 last name
- (
- **5** first nam
- 6 e-mail address
- 7 title
- 8 phone number
- nationality

- **a** Taylor
- **b** 17401
- c Mr.
- d c.taylor@candb.com
- e 717-322-5623
- f 11/23/1988
- **g** American
- h Carl
- i 3927 Stout Street, York, PA

4	In pairs, ask and answer questions about you, using the information in exercise 3.				
	A What's your last name?	B It's Taylor.			
	A How do you spell that?	B It's T-A-Y-L-O-R.			
5	Look at answers a−i in exercise 3. Check (✔) the information with capital letters.				
	1 first nam	3 e-mail address \square	5 street		
	2 last name	4 nationality	6 city		
‡ +	Text builder capital le	tters			
	 the first word in a sentence: the personal pronoun <i>I</i>: <i>Hell</i> the names of people and pla	o, I'm Robert.	nese.		
6	A Read the Text builder. Find	one incorrect capital letter in each	n sentence.		
	1 My friend Lena is American.	She's From Florida.			
	2 Hello, I'm Antonio. I'm a new Student.				
3 Our street Address is 8927 North Winery Ave, Austin, TX 73301.					
	4 This is Mesut. He's from Tur		. 0		
	B Rewrite the sentences with				
	what's his job? is he a doctomy street address is 11004 street	or? $_$ spruce run, san diego, ca 92131. $_$			
	3 they aren't from germany. t		3) *		
	4 i'm your new english teache				
7					

A PREPARE Look at the form. Be sure that you understand all the information you need to write.



B PRACTICE Fill out your form. Remember to use capital letters correctly.

C PERSONAL BEST Exchange forms with a partner. Is it clear and easy to read? Are the capital letters correct?