
A Picnic in the Country

Listen and number the places. 🤇 💶

Unit

 $(\mathbf{1})$



Look at the map and number the words.


pedestrian bridge	pedestrian crossing	
avenue	street	
bicycle lane	traffic light	

2 Game: What's in the city? 🌌

I see something long and black.








Game: Classify quickly!



5



Our Picnic

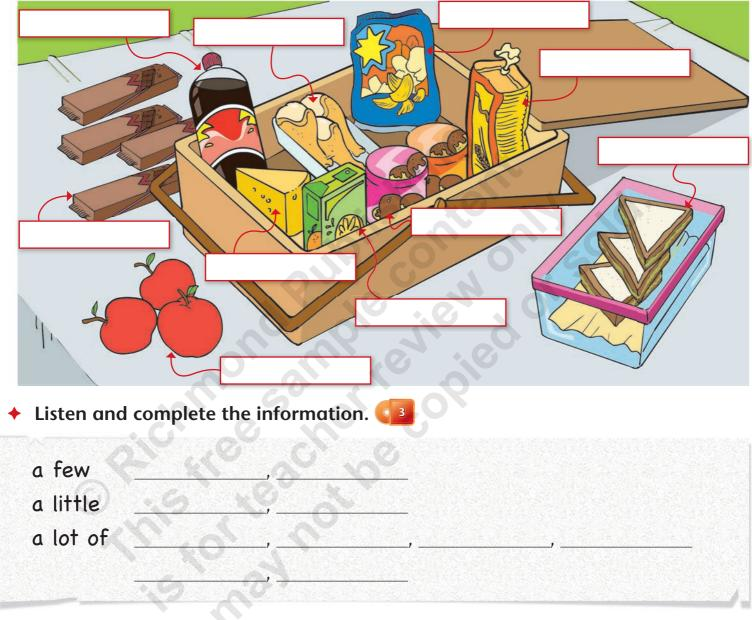


000



Look and label the food.

soda	chicken	juice	ice cream	n sandwiches
apples	chips	cheese	bread	chocolate bars



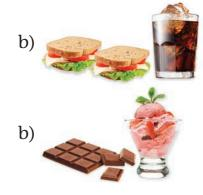
- Listen again and circle the correct answers.
- 1. What's the problem? There is...
- 2. What do they eat for lunch?
- 3. What do they eat for dessert?

a) a little chicken.



a)

b) a lot of chicken.



Unit 1 A Picnic in the Country





Look and label the pictures.



- ✤ Listen and stick the missing objects. < 4</p>
- Answer the question.

Where do the girls decide to go? To the ______.

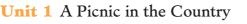


Where to go?

What to eat?

What to drink?

What to see?













A Pienie in the Country

A picnic in the country: Fun for you, fun for me. Take the _____ and cycle, And then where will you be? Down by the _____, under a tree. A picnic in the country: Fun for you, fun for me.

A picnic in the country: Good for you, good for me. Climb the and mountains,

And then where will you be? Up in the _____, feeling so free. A picnic in the country: Good for you, good for me.

A picnic in the country: Hungry you, hungry me. Swim a while, and cross the _____, And then where will you be? Eating on the _____, under a tree. A picnic in the country: Fun for you, fun for me.





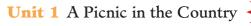




🕢 Class survey: Where do you prefer to have a picnic? 🌌

In the country

In the park



Listening Booth

Look and find the name of this country.



Reading Booth Image: Colspan="3">Colspan="3" Image: Colspan="3">Colspan="3">Colspan="3">Colspan="3" Image: Colspan="3">Colspan="3">Colspan="3" Image: Colspan="3">Colspan="3">Colspan="3" Image: Colspan="3">Colspan="3" Image: Colspan="3">Colspan="3"

One day, Kangaroo decides to have a party with all the animals in Australia. Because crocodiles don't like the night and bats don't like the day, the party is just at the end of the day. When everybody is there, Kangaroo invites them to sit down and eat the delicious food.

The animals are having a great time. They are all talking and eating. Then Crocodile asks Bat to pass the sandwiches. He even says "Please," but Bat is talking and doesn't hear him. Crocodile gets angry and yells, "Please, Bat, pass the sandwiches!" Now, yelling is not a nice thing to do when you are eating. Still, Bat says to Crocodile, "I'm sorry. I can't hear you." But Crocodile doesn't believe him. "Bat has big ears, how can't he hear?" asks Crocodile. So now Bat gets angry and says, "Well, I have big ears, but at least I don't eat rotten food." Everybody knows that crocodiles eat their food rotten, but they don't like to hear it. So all the animals at the table start to argue. Some think that Bat is right and Crocodile is mean, and others think that Crocodile is right and Bat is mean. Poor Kangaroo, his party is a disaster now! Everybody is fighting and shouting, and there is a big hullabaloo—a lot of noise.

Namarrkun, the god of thunder and lightning, wakes up and asks, "What's all that noise?" He sees all the animals talking and fighting and gets very angry. So he yells, "Stop fighting!" And he throws lightning to the ground. All the animals get scared and go hide in the forest.

So now you know that every time there is thunder and lightning, somewhere somebody is yelling and arguing loudly.

(Adapted from the Australian folktale "Ghost Bat and Crocodile Have a Hullabaloo.")

Read and circle.

The message of the story is:

a) Parties are fun. b) Be nice to people.

c) Thunder and lightning are scary.





Personal Pronouns

Bead the e-mail and circle the person(s) that the pronouns refer to.

I = Katie / Jo	he = Dad / Pete	we = Jo and Julie / Jo and Katie
you = <i>Katie / Jo</i>	she = Julie / Mom	they = <i>Mom and Dad / Pete and Julie</i>
000		

From: kats_05@kidsmail.com

To: josephine@coolkids.com

Hi Jo!

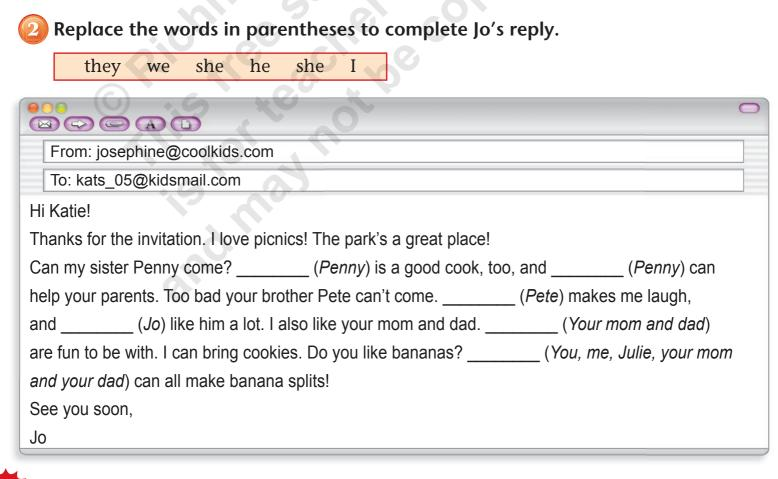
Would <u>you</u> like to come on a picnic with us? Mom, Dad and I are going to the park. There's a lake, and <u>we</u> can feed the ducks. We're taking a lot of bread because ducks like it. My friend Julie is coming with us, too. <u>I</u> like Julie. <u>She</u>'s really nice. My brother Pete isn't coming because <u>he</u> has a lot of homework.

Mom and Dad are going to cook hamburgers and make a salad. <u>They</u> are very good cooks! Julie is going to bring ice cream. Could you bring some cookies? That would be wonderful!

I hope you can come with us!

Bye,

Katie



Speaking Workshop



Make a model of the city or the country.

Instructions

- 1. Work in small groups.
- 2. Decide what to make a model of: the city or the country.
- 3. On a sheet of paper, plan what you want to include. For example: streets, buildings, pedestrian bridges and crossings for the city; a river, mountains, hills, paths, streams and lakes for the country.
- 4. Decide what materials to use. For example: cardboard boxes, plasticine, tissue paper, acrylic paint. Ask your teacher to help you gather the materials.
- 5. Use heavy construction paper as a base, and the other materials to make your model.
- 6. Present your model to the class.



